ROC800-Series Analog Output Module

The Analog Output (AO) module provides the ROC800-Series Remote Operations Controller (ROC800) with the ability to control various analog field values.

The AO module provides four analog output channels. Each channel provides a 4 to 20 mA current signal for controlling analog current loop devices.

The need for fuses has been eliminated on the input/output (I/O) modules through the extensive use of current-limiting, short-circuit protection, and surge protection techniques. This results in less maintenance for remote locations. The I/O modules are self-resetting after a fault clears.

The AO module provides 2500 Vdc of isolation from other modules and the backplane including power and signal isolation.

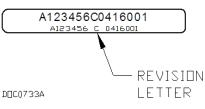
The AO module provides isolated loop-power (+T) sources with integrated short-circuit protection. This protection limits the amount of current (+T) during a short-circuit and auto-recovers after the fault clears.

Compatibility and Installation

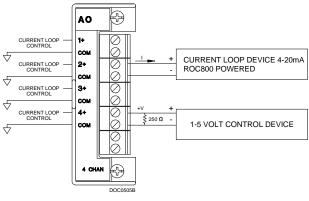
AO modules can be installed in any module slot on a Series 1 or Series 2 ROC800. Modules can easily be installed or removed from the module slots at any time by removing the two captive screws accessible from the front of the unit. The AO module has removable terminal blocks for convenient wiring and servicing. The terminal blocks can accommodate a wide range of wire gauges from 12 to 22 AWG.

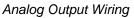
AO modules (Rev. B or later) are hot-swappable, meaning the module can be removed and another module, of the same kind, can be installed under power. AO modules (Rev. B or later) are hotpluggable, meaning they may be installed directly into unused module slots under power. The modules are also self-identifying via ROCLINK[™] 800 Configuration Software.

To determine the revision level of your module, power off the ROC and remove the module. Locate the label on the module's board. The label consists of a single letter (the revision level) surrounded by two letter/number sequences, as shown below.



Module Revision Letter



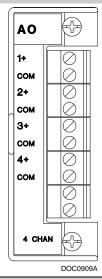




Remote Automation Solutions

ROC800-Series Analog Output Module

Field Wiring Terminals



Terminal	Label	Definition
1	1+	Positive Analog Output
2	COM	Analog Output Return
3	2+	Positive Analog Output
4	COM	Analog Output Return
5	3+	Positive Analog Output
6	COM	Analog Output Return
7	4+	Positive Analog Output
8	COM	Analog Output Return
9	N/A	Not Used
10	N/A	Not Used

Outputs		
Quantity	4 channels	
Туре	Single-ended, current control. 16-bit resolution	
Maximum Input Overload Voltage	±24 Vdc, continuous	
Output Load at 12 Vdc1	300 ohms maximum	
Output Load at 24 Vdc1	750 ohms maximum	
Accuracy ² at 25°C (77°F) with full load	Loop Power set for +12 Vdc	0.045%
	Loop Power set for +24 Vdc	0.200%
Accuracy ² Over Operating Temperature Range with full load [-40 to 75°C (-40 to 167°F)]	Loop Power set for +12 Vdc	0.31%
	Loop Power set for +24 Vdc	0.35%
Reset Action	User selectable between outputs going to software-configured value or to last value on power-up (on restart)	
Minimum Scan Period	50 milliseconds on all channels	

1. If all channels are at 100% output and R load is < 100 ohms on each channel, then the unit's operating temperature range must be reduced by 1 degree Celsius/channel when maximum battery voltage is applied to the unit.

2. Accuracy after calibration includes: Linearity, Hysteresis, Repeatability, Stability, Gain, and Offset error.

Power				
Consumption	Main power supply loading at the Battery Terminals (at 12.0 Vdc)	100 mA maximum over operating temperature range		
	Loop Power @ 12 Vdc	1.25 multiplied by measured current draw per channel output		
	Loop Power @ 24 Vdc	2.5 multiplied by measured current draw per channel output		
Loop Power	Sensor Supply Voltage	Jumper selectable between 12 Vdc and 24 Vdc		
	Sensor Supply Current	0–20.83 mA per channel		
Isolation	Field to Logic	2500 Vdc, 1 minute minimum		
	Field to Power	2500 Vdc, 1 minute minimum		
	Module to Module	2500 Vdc, 1 minute minimum		
Physical				
Dimensions	26 mm W by 75 mm	26 mm W by 75 mm H by 133 mm D (1.03 in. W by 2.96 in. H by 5.24 in. D)		
Weight	54.4 g (1.92 oz)	54.4 g (1.92 oz)		
Wiring	12–22 American Wi	12–22 American Wire Gauge (AWG) at the removable terminal block		
Environmental				
Same as the ROC800-Series unit in which it is installed				
Approvals				
Same as the ROC800-Series unit in which it is installed				

Bristol, Inc., Bristol Canada, BBI SA de CV and Emerson Process Management Ltd, Remote Automation Solutions division (UK), are wholly owned subsidiaries of Emerson Electric Co. doing business as Remote Automation Solutions ("RAS"), a division of Emerson Process Management. FloBoss, ROCLINK, Bristol, Bristol Babcock, ControlWave, TeleFlow and Helicoid are trademarks of RAS. AMS, PlantWeb and the PlantWeb logo are marks of Emerson Electric Co. The Emerson logo is a trademark and service mark of the Emerson Electric Co. All other marks are property of their respective owners.

The contents of this publication are presented for informational purposes only. While every effort has been made to ensure informational accuracy, they are not to be construed as warranties or guarantees, express or implied, regarding the products or services described herein or their use or applicability. RAS reserves the right to modify or improve the designs or specifications of such products at any time without notice. All sales are governed by RAS' terms and conditions which are available upon request. RAS does not assume responsibility for the selection, use or maintenance of any product. Responsibility for proper selection, use and maintenance of any RAS product remains solely with the purchaser and end-user.

Emerson Process Management Remote Automation Solutions

Marshalltown, IA 50158 U.S.A. Houston, TX 77041 U.S.A. Pickering, North Yorkshire UK Y018 7JA



© 2002-2010 Remote Automation Solutions, division of Emerson Process Management. All rights reserved.