ROC800-Series Pulse Input Module

The Pulse Input (PI) module for the ROC800-Series Remote Operations Controller provides the ROC with the ability to monitor various pulse input field values.

The PI module provides two channels for measuring either a low speed or high speed pulse signal. The PI module processes signals from pulse-generating devices and provides a calculated rate and an accumulated total. The PI is most commonly used to interface to relays or to open collector or open drain type solid-state devices. The Pulse Input can be used to interface to either self-powered or ROC800-Series powered devices. The high speed input supports signals up to 12 KHz, while the low speed input is used on signals less than 125 Hz.

All modules have removable terminal bocks for convenient wiring and servicing. The terminal blocks can accommodate a wide range of wire gauges up to 12 American Wire Gauge (AWG).

Each module provides 2500 V dc of isolation from other modules and the backplane including power and signal isolation.

PI modules have their own integrated short-circuit protected isolated power supply. This power supply allows the field circuitry to be completely isolated from the backplane and the Central Processor Unit (CPU). This protection limits current during a shortcircuit and is auto-recoverable after the fault clears.

Light-emitting diodes (LEDs) indicate the current status for each channel of the module.

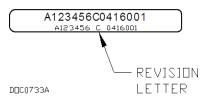
Image: state of the state o

Pulse Input Wiring (ROC800-Series powered)

Compatibility and Installation

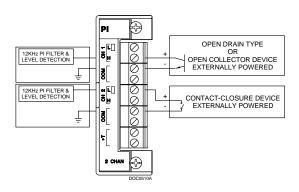
PI modules can be installed in any module slot on a Series 1 or Series 2 ROC800. The module can easily be installed or removed from the module slots at any time by removing the two captive screws accessible from the front of the unit. PI modules (Rev. D or later) are hot-swappable, meaning the module can be removed and another module of the same type can be installed under power. PI modules (Rev. D or later) are also hot-pluggable, meaning they may be installed directly into unused module slots under power. The modules are also self-identifying via ROCLINK[™] 800 Configuration Software.

To determine the revision level of your module, locate the label on the module's board. The label consists of a single letter surrounded by two letter/number sequences.



Module Revision Letter

The need for fuses has been eliminated on the Input/Output (I/O) modules through the extensive use of current-limiting short-circuit protection and surge protection techniques. This results in less maintenance for remote locations. The I/O modules are self-resetting after the fault clears.



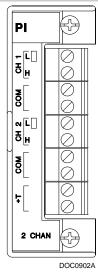
Pulse Input Wiring (externally powered)



Remote Automation Solutions

ROC800-Series Pulse Input Module

Field Wiring Terminals



Terminal	Label	Definition
1	CH1 L	CH1 Low Speed
2	CH1 H	CH 1 High Speed
3	COM	CH 1 Common
4	COM	CH 1 Common
5	CH2 L	CH 2 Low Speed
6	CH2 H	CH 2 High Speed
7	COM	CH 2 Common
8	COM	CH 2 Common
9	+T	Loop Power
10	+T	Loop Power

Inputs				
Quantity	Two channels.			
Туре	Optically isolated inputs, common voltage source, and terminal selectable high/low speed hardware filter on each channel.			
Filter Cutoff Frequency	High Speed Input	12 KHz		
	Low Speed Input	125 Hz		
Input Impedance	2 KΩ typical			
Isolation	Field to Logic	2500 V dc, 1 minute minimum		
	Field to Power	2500 V dc		
	Module to Module	2500 V dc		
Minimum On-state Input Current	2.0 mA			
Maximum Off-state Input Current	1.7 mA			
Power				
Consumption	Main power supply loading at the Battery Terminals (at 12.0 V dc)			
	No Channels Active	21 mA		
	Additional loading that may apply	Per Active Channel	7.4 mA	
		Per Active LED	1.5 mA	
		+T @ 12 V	1.25 x Measured Current Draw at +T Terminal	
		+T @ 24 V	2.5 x Measured Current Draw at +T Terminal	

Physical		
Dimensions	26 mm W by 75 mm H by 133 mm D (1.03 in. W by 2.96 in. H by 5.24 in. D).	
LEDs	Two green LEDs indicate the status of the channels	
Weight	56.7 g (2.0 oz)	
Wiring	12 AWG at the removable terminal block.	
Environmental		
Same as the ROC800-Series unit in which it is installed.		
Approvals		

Same as the ROC800-Series unit in which it is installed.

Bristol, Inc., Bristol Canada, BBI SA de CV and Emerson Process Management Ltd, Remote Automation Solutions division (UK), are wholly owned subsidiaries of Emerson Electric Co. doing business as Remote Automation Solutions ("RAS"), a division of Emerson Process Management. FloBoss, ROCLINK, Bristol, Bristol Babcock, ControlWave, TeleFlow and Helicoid are trademarks of RAS. AMS, PlantWeb and the PlantWeb logo are marks of Emerson Electric Co. The Emerson logo is a trademark and service mark of the Emerson Electric Co. All other marks are property of their respective owners.

The contents of this publication are presented for informational purposes only. While every effort has been made to ensure informational accuracy, they are not to be construed as warranties or guarantees, express or implied, regarding the products or services described herein or their use or applicability. RAS reserves the right to modify or improve the designs or specifications of such products at any time without notice. All sales are governed by RAS' terms and conditions which are available upon request. RAS does not assume responsibility for the selection, use or maintenance of any product. Responsibility for proper selection, use and maintenance of any RAS product remains solely with the purchaser and end-user.

Emerson Process Management Remote Automation Solutions Marshalltown, IA 50158 U.S.A. Houston, TX 77065 U.S.A. Pickering, North Yorkshire UK Y018 7JA



© 2007-2010 Remote Automation Solutions, division of Emerson Process Management. All rights reserved.